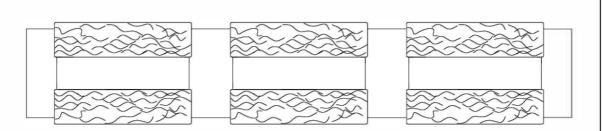


PRODUCT NAME: Ice 2lt/4lt/6lt/8lt Bath Vanity

ITEM NUMBER: 39623IBPC

Please consult your electrician for hanging fixture and wiring.



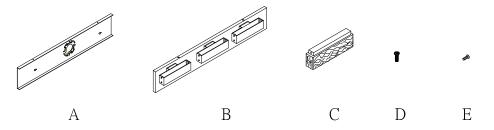
This fixture is designed to dim with an Electronic Low Voltage dimmer. Dimming levels will vary by dimmer.

Below is a List of Recommended Dimmers:

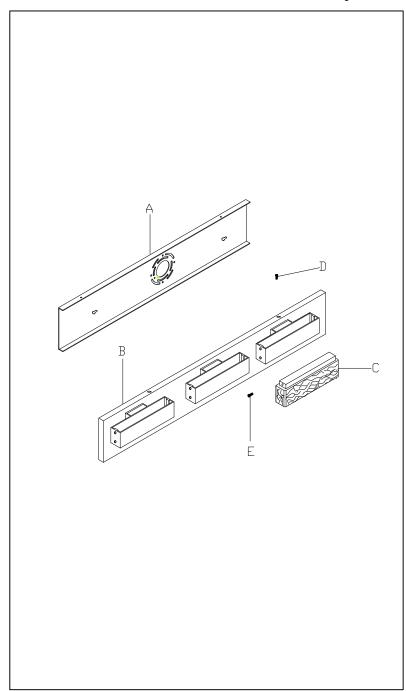
• ELV Dimmer

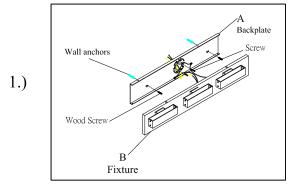
Due to inrush current, wattage should not exceed 150 Watts of product for a 600 Watt dimmer.

IMPORTANT: Turn off the power at the main fuse or circuit breaker box before starting installation

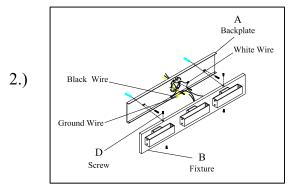


Locate all hardware & components before discarding packaging

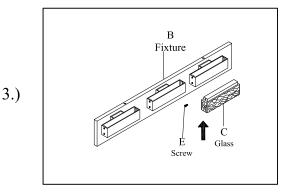




Step.1: Remove backplate (A) from fixture (B) and install to electrical box. Mark where anchors meet the wall. Drill holes using 3/16" ± drill bit where marked. Install backplate (A) to outlet box and attach anchors to secure bracket at ends.



Step.2: Wire fixture to wires in outlet box. Copper wire is for Ground. Attach fixture (B) to the backplate (A) using screws (D) provided.



Step.3: Attach glass (C) to fixture (B) using screws (E).

## Cleaning & Care:

Clean with soft cloth and a mild detergent. Do not use abrasive cleaner.