


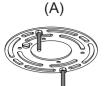
PRODUCT NAME: Logan 4-Light Bath Vanity ITEM NUMBER: 10054

Please consult your electrician for hanging fixture and wiring.



Bulb (not included): 4x60W Medium Base Bulb

IMPORTANT: Turn off the power at the main fuse or circuit breaker box before starting installation



(B)

(C)

(D)

(E)









Bracket

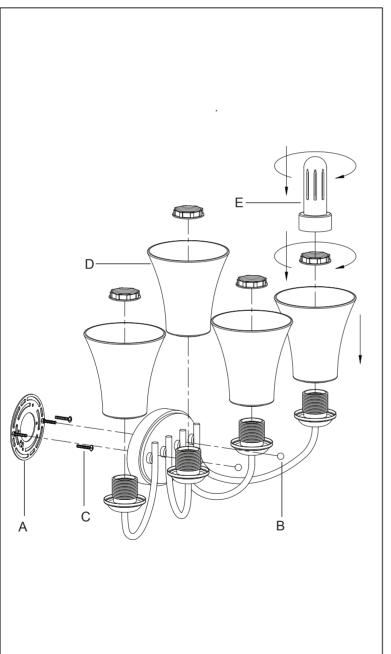
Ball Nuts(2Pcs)

Mounting Screws(2Pcs)

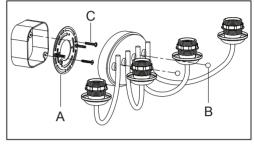
Glass Shade(4Pcs)

Wrench

Locate all hardware & components before discarding packaging

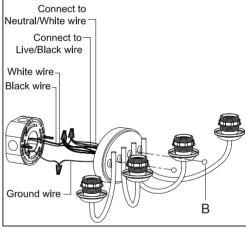


1.)



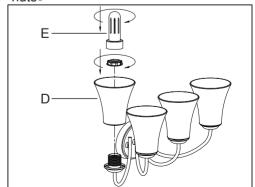
Step1:Remove mounting bracket from fixture and install to electrical box.





Step2:Wire fixture to wires in outlet box. Copper wire is for Ground. Attach canopy to mounting bracket and tighten with ball nuts。





Step3:Attach glass using wrench provided

Cleaning & Care: Clean with soft cloth and a mild detergent.

Do not use abrasive cleaner.