

49-700 Series **GERBER** Safetemp® Pressure Balance Valve **Tub & Shower Fittings**



- · Washerless cartridge
- Adjustable maximum hot water temperature limit stop
- · Instant shut off in the event of hot or cold water failure
- Pressure Balance design maintains ± 3°F temperature range
- Body cast of high copper content brass
- Exposed parts have heavy chrome plated finish
- · Working parts can be easily replaced
- Single function showerhead 49-107 at max. 2.0GPM

(7.6LPM) WaterSense listed



- 1/2" I.P.S. or 1/2" nominal copper sweat connections
- · Brass escutcheon, bonnet and sleeve
- ADA compliant Gerber Hardwater® style zinc metal chrome plated handle operates with less than 5 lbs. of force
- · Back to back capability
- · Spacer for thin wall installation
- Optional Extra large escutcheon/cover platecapable of covering 2-3 holes in wall (92-293)

Without Stops, IPS, Chrome

· Zinc die cast spout with internal diverter

Standards & Certifications:

- ANSI/ASME A112.18.1M
- ANSI A117.1 (ADA)
- CSA B125

49-700

Catalog Numbers:

49-720	Without Stops, IPS, Chrome	
49-721	Without Stops, Sweat, Chrome	
49-723	With Stops, IPS, Chrome	
49-725	With Stops, Sweat, Chrome	
49-730	Without Stops, IPS, Chrome	
49-730-82	Without Stops, IPS, Chrome	
49-731	Without Stops, Sweat, Chrome	
49-731-82	Without Stops, Sweat, Chrome	
49-733	With Stop, Chrome	
49-735	With Stops, Sweat, Chrome	

With Stop, Chrome

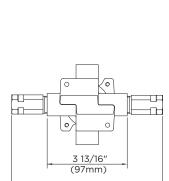


None

49-735-82

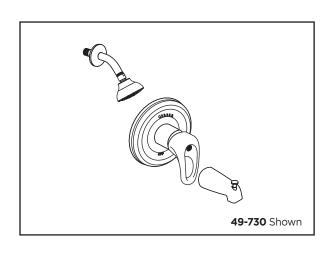
Suffixes Available:

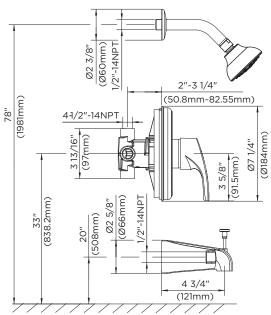
-82 Slip Spout Diverter



7 9/16"

(192mm)





Job Name	
Date	
Model Specified	
Quantity	
Customer	
Contractor	
Architect/engineer	

Gerber Toll Free Technical Support: 888-648-6466 www.gerberonline.com