HotMax[™]

Complete Dispensing System Providing Endless Near-Boiling Water

Cafeteria

Hotels/hospitality

Specifications

Electric Tankless Water Heater

Applications

- Foodservice
- Coffeehouse/café
- Restarurants/kitchens

Performance Features

- Designed for the rigors of commercial foodservice applications
- Provides endless, near-boiling water with no downtime
- Industry leading volume of 480 cups per hour at continuous flow
- Heat Primed Technology™ delivers near-boiling water from first cup to last
- Stylish gooseneck dispenser
- Faucet features patent pending SteamShield[™] technology delivering near-boiling water in a steady flow for operator safety
- Splash-free dispensing with no undesirable steam
- Temperature consistency of +/- 2°F at steady state
- Broad temperature range of 140°F 200°F
- Easy-to-adjust temperature control dial with 11 settings
- Recovery-free operation
- Compact size for flexible installation
- · Faucet easily mounts in standard sink opening
- Warranty, five (5) years limited on leaks, one (1) year parts
- Certifications: NSF/ANSI 372 Lead Free Certified, ETL certified (U.S. & Canada)

System Specifications

- V					
Dimensions:	12"H x 7"W x 5"D				
Weight:	6.85 lb Plastic - light texture				
Cover:					
Color:	Gray				
Temperature Range:	140-200°F				
Dynamic Operating Pressure:	30-150 PSI				
Optimum Operating Pressure:	55-80 PSI				
Element:	Replaceable brass copper cartridge insert				
Inlet Fitting:	3/8" compression fittings				
Outlet Fitting:	Proprietary - 4mm tube (1/4" compression fitting)				
Turn On:	0.3 GPM				
Max Flow Rate:	0.5 GPM (at 60 PSI)				

U.S. Patent Pending Technology

Faucet Specifications

Height:	11.5"				
Surface:	Chrome plating, lead free				
Min. Rotary Ability:	180° +/- 5°				
Outlet Angle Tolerance:					
Nut Materials:	Plastic PA66 and copper				
Lever:	Spring return lever				
Outlet Flow:	Laminar flow stream				

U.S. Patent Pending Technology



Special Design Service

Inquiries for units for unique applications are welcome. Call our Technical Service department at **1-800-543-6163.**

Suggested Specification

Instant near-boiling water dispensing system shall be an Eemax HotMax model number HM013240.

Unit shall integrate electric tankless technology with a dispensary system (faucet) to supply near-boiling water. Unit shall have a 0.3 GPM turn on. Unit shall be limited to a max flow at 0.5 GPM. Element shall be replaceable copper sheathed with brass flange cartridge insert. Outlet fitting shall include an insulated 4mm tube. Faucet shall deliver water in a laminar flow stream. Unit shall modulate power to the heating elements to maintain a user-selected output temperature between 140°F-200°F (subject to incoming water temperature). The unit shall be equipped with both computer-controlled and electromechanical auto resetting thermostat switches for high-limited temperature protection. The unit shall include a dispensary system that will allow liquid to pass through internal screen(s) and be shaped into a laminar flow stream that is conducive to splash-free fluid dispensing for any number of uses. Unit shall employ technology to separate near-boiling water from undesirable steam- applicable for any application where the separation of liquid and gas is desired at the point of dispensing.

HotMax

Specifications

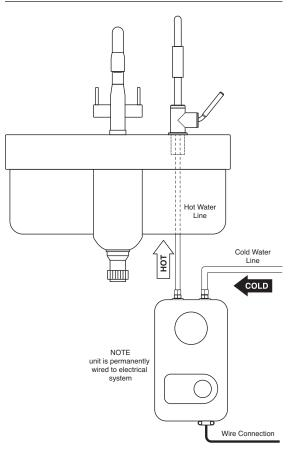
Electric Tankless Water Heater

Complete Dispensing System Providing Endless Near-Boiling Water

MODEL NUMBER	kW	AMPS	RECOMMENDED WIRE SIZE	INLET FITTING	OUTLET FITTING	TURN ON (GPM)	MAX FLOW (GPM)
VOLTS 240							
C HM013240	13	54	6 AWG	3/8" CF	proprietary - 4mm tube (1/4" CF)	0.3	0.5 (at 60 PSI)
IOI indicates and other and secondar	an da stalana Utanlana a		(III.) as latertal. (ETI.) as day OAN/OCA. O	00 0 N- 04N- 00			

"C" indicates evaluation and compliance to either Underwriters Laboratories (UL) or Intertek (ETL) under CAN/CSA-C22.2 No. 64/No. 88.

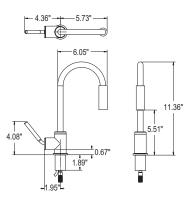




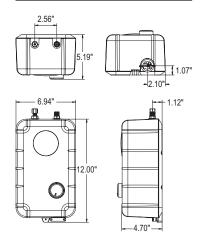
Installation Considerations

- Near-boiling water is assured at any location regardless of ground water temperature
- Turn down the setpoint on the heater to compensate for high altitude locations
- Mount heater within 20" of the faucet fittings
- Separate 8 AWG ground conductor
- 60 A double pole breaker
- A sediment filter and scale inhibitor is recommended to be installed ahead of the unit
- A boiler drain is recommended for optimal serviceability

Faucet Dimensions



Heater Dimensions



Installation Requirements

- A metallic brass drain, tailpiece, and p-trap are required; plastic (PVC) is not permitted
- Verify that your garbage disposal is capable of withstanding temperatures up to 200°F