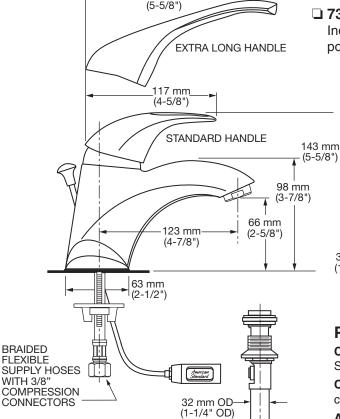
†merican tandard

RELIANT® 3 SINGLE CONTROL LAVATORY FAUCET

Under Control Development of the control of the con

142 mm

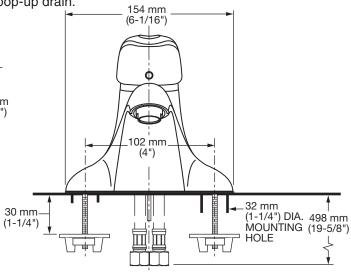


GENERAL DESCRIPTION:

All metal body with choice of metal lever, indexed metal lever handle or optional extra long lever handle. Washerless 47 mm ceramic disc valve cartridge with integral hot limit safety stop. Durable cast brass waterway. Braided flexible supply hoses with 3/8" compression connections. 20" (500 mm) long flexible stainless steel drain cable is pre-assembled to faucet body. Metal Speed Connect[®] drain body (on 7385.000 & 7385.008) with 1-1/4" (32 mm) tail piece. 1.2 gpm/4.5 L/min. maximum flow rate.

MODEL NUMBER:

- □ 7385.000 Reliant 3 Single Control Centerset Metal Speed Connect[®] pop-up drain. Metal lever handle.
- □ 7385.003 Reliant 3 Single Control Centerset Indexed metal lever handle. Grid drain. LESS pop-up hole.
- □ 7385.004 Reliant 3 Single Control Centerset Indexed metal lever handle. LESS drain & pop-up hole.
- □ 7385.007 Reliant 3 Single Control Centerset Indexed metal lever handle. LESS drain & pop-up rod. With pop-up hole.
- □ 7385.008 Reliant 3 Single Control Centerset Indexed metal lever handle. Metal Speed Connect pop-up drain.



PRODUCT FEATURES:

Cast Brass Waterway with Flexible Supply Hoses: Strong and durable. Less potential for leaks.

Ceramic Disc Valve Cartridge: Assures smooth, precise valve control and a lifetime of drip-free, maintenance-free performance.

Adjustable Hot Limit Safety Stop: Limits the amount of hot water allowed to mix with cold. Reduces the risk of accidental scalding.

Exclusive Speed Connect Metal Drain:

- Fewer parts. Installs in less time.
- No adjustments required seals the first time, every time.
- Flexible stainless steel cable installs effortlessly in tight spaces.

Lead Free: Faucet contains $\leq 0.25\%$ total lead content by weighted average.

Simple One-Person Installation: Faucet drops in from top. Quick spin nuts secure faucet in place.

SUGGESTED SPECIFICATION

Single control lavatory fitting shall feature an all metal body with metal lever handle. Shall feature a cast brass waterway with flexible hose connections. Shall also feature a washerless ceramic disc valve cartridge with integral hot limit safety stop. Shall also feature a metal drain body with stainless steel cable actuation. Fitting shall be American Standard Model # 7385.____.

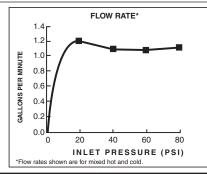


RELIANT® 3 SINGLE CONTROL LAVATORY FAUCET

CODES AND STANDARDS

These products meet or exceed the following codes and standards:

ANSI A117.1 ASME A112.18.1 NSF 61/Section 9 and Annex G CSA B125.1



							tes shown are for mix	tou not und ool	iu.	
								Finis	sh C	ptions
Proc	duct						Polished Chrome		PVD Brushed Nickel	
Num	nber	De	scription				002		295	
738	7385.000 Reliant 3 Single Control Centerset			. Metal lever handle. Metal Speed Connect® pop-up drain.						
738	5.003		liant 3 Single Control Centerset d drain. LESS pop-up hole.	Indexed (Red/Blue) metal lever handle.						
738	5.004	004 Reliant 3 Single Control Centerset. Indexed (Red/Blue) metal lever handle. LESS drain. LESS pop-up hole.								
738			liant 3 Single Control Centerset SS drain and pop-up rod. With p	rset. Indexed (Red/Blue) metal lever handle. /ith pop-up hole.						
738	5.008		eliant 3 Single Control Centerset. Indexed (Red/Blue) metal lever handle. letal Speed Connect pop-up drain.							
5	5 Meets the American Disabilities Act Guidelines and ANSI A117.1 Requirements for the physically challenged.			7385.000	7385.003	7385.004	7385.0	7385.008		85.008
 **To modify a product, add suffix after the 4th digit (ex. 2064F05101.002) **Modified product models are NOT WaterSense certified. 			uct, add suffix after the 4th digit 002)	• Metal Lever Handle • Speed Connect® metal drain	 Indexed (Red/Blue) metal lever handle LESS drain, LESS pop-up hole 	 Indexed (Red/Blue) metal lever handle LESS drain, LESS pop-up hole 	 Indexed (Recommetal lever has been been been been been been been bee	 Indexed (Red/Blue metal lever handle Speed Connect 		
AER	AERATOR MODIFICATIONS***			Parts Suffix**	Parts Suffix**	Parts Suffix**	Parts Sut	uffix** Parts Suffix*		s Suffix*'
Drain Options	R		LESS pop-up drain; with hole and pop-up rod	XPR						_XPR
Handle Options		~	Extra long handle	LH	LH	LH	Lŀ	1		_LH
Flow Control Options	0.5 gpm (1.9 Lpm) PCA* Spray		F05	F05	F05	F05		F05		
	Vandal-Resistant 0.5 gpm/1.9 L/min. PCA Aerator		V05	V05	V05	V05		V05		
	Vandal-Resistant 1.0 gpm (3.8 L/min.) PCA Aerator		F10	F10	F10	F10		F10		
	Vandal-Resistant 1.0 gpm (3.8 L/min.) PCA Aerator		V10	V10	V10	V10		V10		
	Vandal-Resistant 1.2 gpm (4.5 L/min.) PCA Aerator		V12	V12	V12	V12		V12		
	Vandal-Resistant 1.5 gpm/5.7 L/min. PCA* Aerator		V15	V15	V15	V15		V15		
	Non-Aerated Laminar 1.5 gpm/5.7 L/min. PCA Flow Outlet			L15	L15	L15	L1	L15		_L15
	Non-Aerated Vandal-Resistant 0.5 gpm/1.9 L/min. PCA Spray			V05	V05	See 7382.050				V05
	2.2 gpm/8.3 L/min Aerator			F22	F22	F22	F2	2	_	F22

© 2017 AS America, Inc.